

BEEP at Beacon

School Staff Spring 2018



Report created by Panorama Education





Summary

Topic Description	Results	Compa	arison
District Climate	91% • 35 since last survey	65% 48%	BEEP Brookline Public Schools
Educating All Students	75% • 4 since last survey	82% 71%	BEEP Brookline Public Schools
Feedback	87% • 28 since last survey	71% 26%	BEEP Brookline Public Schools
Professional Learning	74% 18 since last survey	57% 36%	BEEP Brookline Public Schools
School Climate	89% 11 since last survey	84% 64%	BEEP Brookline Public Schools
School Leadership	77% • 26 since last survey	67% 49%	BEEP Brookline Public Schools
Staff-Family Relationships	97% 15 since last survey	94% 69%	BEEP Brookline Public Schools
Staff-Leadership Relationships	93% A 31 since last survey	77% 62%	BEEP Brookline Public Schools





Teaching Efficacy



93% BEEP

64% Brookline Public Schools

since last survey

11 responses

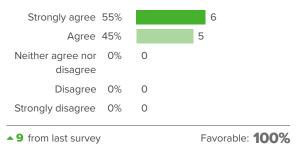


District Climate

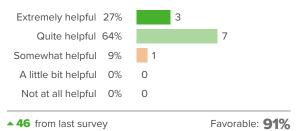
Your average	Change			
91%	▲ 35	BEEP average:	65%	BEEP
11 responses	since last survey	District average:	48%	Brookline Public Schools

How did people respond?

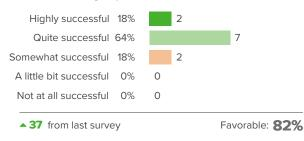
Q.1: At work I have the opportunity to do what I do best every day.



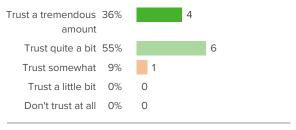
Q.2: How helpful are district leaders in providing the support you need to do your job well?



Q.3: How successful are district leaders in communicating important information to staff?



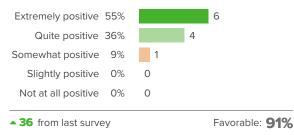
Q.4: To what extent do you trust the district leaders to do what they say they will do?



▲ 46 from last survey

Favorable: 91%

Q.5: Overall, how positive is the working environment in the district as a whole?



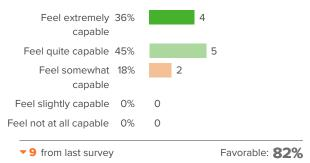


Educating All Students

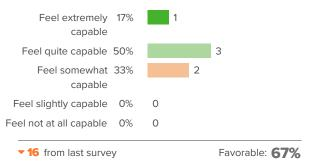
Your average	Change			
75%	- 4	BEEP average:	82%	BEEP
11 responses	since last survey	District average:	71%	Brookline Public Schools

How did people respond?

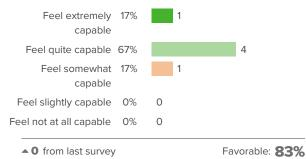
Q.1: To what extent do you feel capable of interacting with students at this school who are from a different racial and/or cultural background from your own?



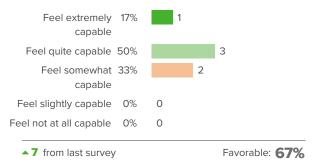
Q.2: When an issue of diversity arises in your class, to what extent do you feel capable of addressing the situation?



Q.3: To what extent do you feel capable of incorporating material about people from different racial or cultural backgrounds into your curriculum?



Q.4: To what extent do you feel capable of having conversations about race with your students?



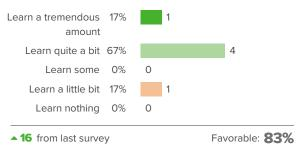


Feedback

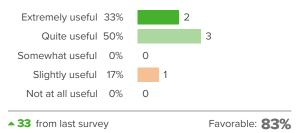
Your average	Change			
87%	▲ 28	BEEP average:	71%	BEEP
11 responses	since last survey	District average:	26%	Brookline Public Schools

How did people respond?

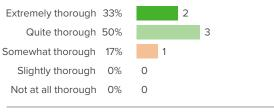
Q.1: How much do you learn from the teacher evaluation processes at your school?



Q.2: How useful do you find the feedback you receive on your teaching?



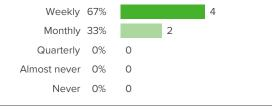
Q.3: At your school, how thorough is the feedback you receive in covering all aspects of your role as a teacher?



▲ 16 from last survey

Favorable: 83%

Q.4: How often do you receive (formal or informal) feedback on your teaching?




▲ 50 from last survey

Favorable: 100%

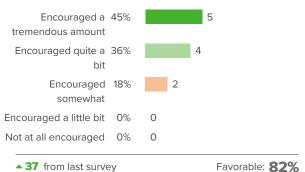


Professional Learning

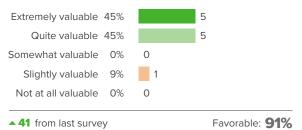


How did people respond?

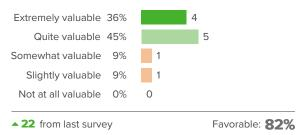
Q.1: At this school, to what extent are your ideas and suggestions for improvement encouraged?



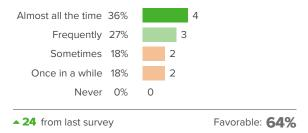
Q.2: How valuable are the professional development opportunities that are organized by this school (or, for BHS teachers, department)?



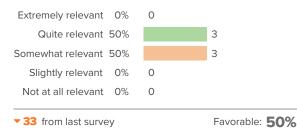
Q.3: How valuable are the professional development opportunities that are organized by district staff?



Q.4: How often do your professional development opportunities help you explore new ideas?



Q.5: How relevant have your professional development opportunities been to the content that you teach?





School Climate

Your average	Change			
89%	▲ 11	BEEP average:	84%	BEEP
11 responses	since last survey	District average:	64%	Brookline Public Schools
	•			

How did people respond?

continue to improve?

Extremely optimistic 55%

Somewhat optimistic 0%

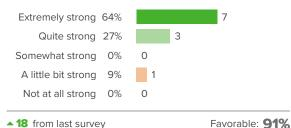
Slightly optimistic

▲ 18 from last survey

Not at all optimistic 0%

Quite optimistic 45%

Q.1: To what extent does this school have a strong sense of community?



Q.3: How optimistic are you that this school will

0

0

0

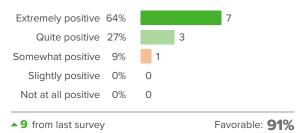
0%

6

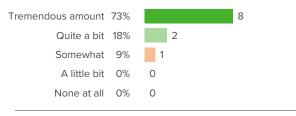
Favorable: 100%

5

Q.2: Overall, how positive is the working environment at this school?



Q.4: To what extent is there a culture of collaboration among educators in their school?

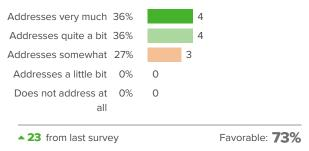


Favorable: 91%

Q.5: How respectful are the relationships between staff and students at this school?

Extremely respectful 10	0%		11
Quite respectful	0%	0	
Somewhat respectful	0%	0	
Slightly respectful	0%	0	
Not at all respectful	0%	0	
▲ 0 from last survey			Favorable: 100%

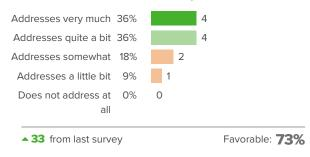
Q.6: How well does this school address matters related to students' socioeconomic status?

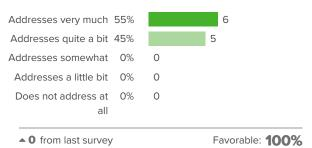




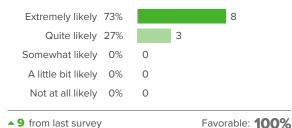
Q.7: How well does this school address matters related to students' race/ethnicity?

Q.8: How well does this school address matters related to students' disabilities?

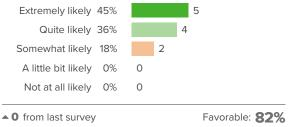




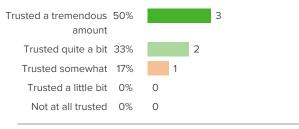
Q.9: If a friend or colleague were looking for a school to send their children, how likely would you be to recommend this school to them?



Q.10: If a friend or colleague were looking for a teaching job, how likely would you be to recommend this school to them?



Q.11: To what extent are teachers at this school trusted to teach in the way they think is best?




▲ 0 from last survey

Favorable: 83%

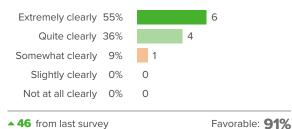


School Leadership

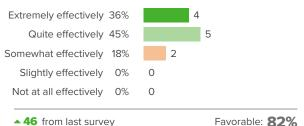


How did people respond?

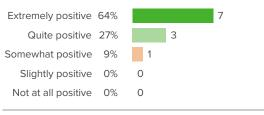
Q.1: How clearly do school leaders communicate and reinforce their goals for this school?



Q.2: How effectively do school leaders communicate important information to staff?



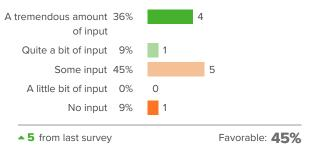
Q.3: How positive is the culture of this school?



▲ 9 from last survey

Favorable: 91%

Q.4: When the school (or, for BHS teachers, department) makes important decisions, how much input do staff members have?



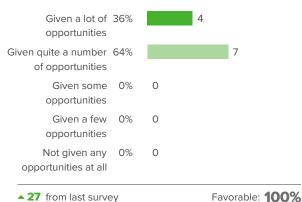


Staff-Family Relationships

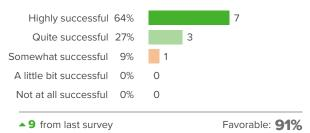
Your average	Change			
97%	▲ 15	BEEP average:	94%	BEEP
11 responses	since last survey	District average:	69%	Brookline Public Schools

How did people respond?

Q.1: To what extent are parents/guardians given opportunities to be meaningfully involved at this school?



Q.2: How successful is this school in communicating with students' families?



Q.3: At this school, how respectful are the parents towards you?

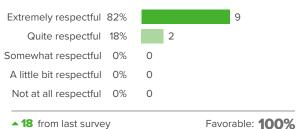
▲ 9 from last survey			Fav	/orable: 100%
Not at all respectful	0%	0		
Slightly respectful	0%	0		
Somewhat respectful	0%	0		
Quite respectful	64%			7
Extremely respectful	36%		4	

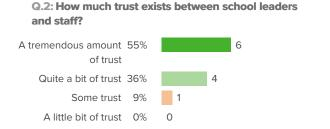


Staff-Leadership Relationships



Q.1: How respectful are this school's leaders towards you?





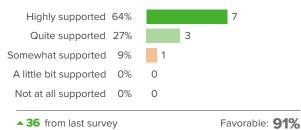
0

▲ 36 from last survey

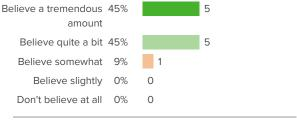
No trust 0%

Favorable: 91%

Q.3: To what extent do you feel supported by this school's leaders?



Q.4: To what extent do you believe this school's leaders will do what they say they will do?




▲ 36 from last survey

Favorable: 91%

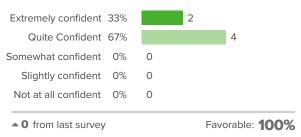


Teaching Efficacy

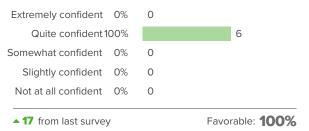


How did people respond?

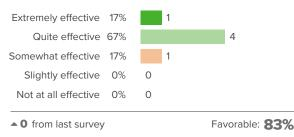
Q.1: How confident are you that you can meet the learning needs of students with disabilities?



Q.2: How confident are you that you can move through material at a pace that works well for each of your students?



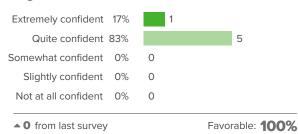
Q.3: How effective do you think you are at managing particularly disruptive classes?



Q.4: How confident are you that you can engage students who typically are not motivated?

Extremely confident	17%	1		
Quite confident	83%			5
Somewhat confident	0%	0		
Slightly confident	0%	0		
Not at all confident	0%	0		
▲ 0 from last survey			Favo	rable: 100%

Q.5: How confident are you that you can meet the learning needs of students whose first language is not English?



Q.6: How confident are you that you can meet the learning needs of your most advanced students?

Extremely confident 17%	1	
Quite confident 83%		5
Somewhat confident 0%	0	
Slightly confident 0%	0	
Not at all confident 0%	0	
▲ 0 from last survey		Favorable: 100%





Other questions

How did people respond?



